

Techtrol Ultrasonic Level Transmitter for Liquids - Ultranxt

It is a non-contact type transmitter based on principle of 'Time of Flight' of ultrasound signals, for continuous level measurement of liquids.

Salient Features

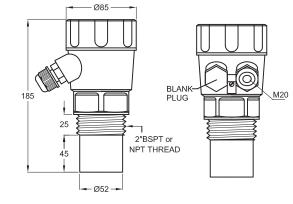
- Compact & easy to install
- Integral 4 digit display
- Easy calibration & programming through built-in keys
- Interface liquid level measurement (foaming liquid)

Construction & Working

It consists of an ultrasonic transducer integral with microcontroller based electronics housed in an enclosure. Ultrasonic pulses emitted from the transducer to the service medium are reflected back and sensed by the electronics to provide 4-20mA current output.

Specifications

| Measuring Mode | : Level |
|----------------------|---------------------|
| Measuring Range | : 12 mtrs |
| Blanking Distance | : 250 mm |
| Beam Angle/Frequency | : 7°/ 50 KHz |
| Supply | : 7-28 VDC |
| Output (2 wire) | : 4-20 mA DC + HART |
| Power Consumption | : 500mW @ 24VDC |



Schematic Drawing

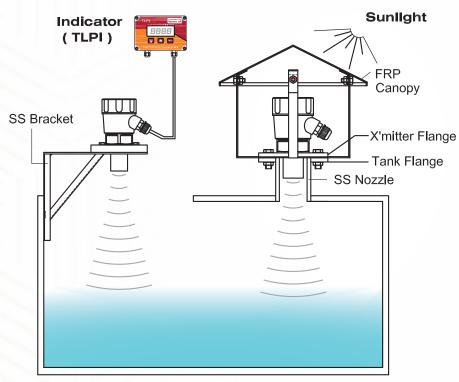


Display Accuracy/ Resolution Enclosure Cable Gland Transducer Process Connection

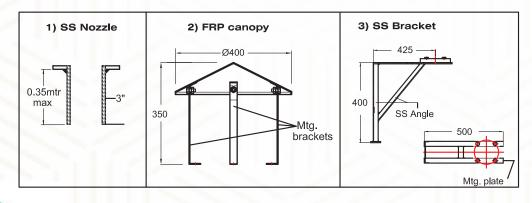
Optg. Temperature Max. Optg. Pressure

- : Integral 4 line graphic display
- : 0.25% FS / 1 mm
- : Powder coated Aluminum, IP67
- : M20 x 1.5 mm
- : PVDF
- : 2" NPT threaded x 3"ASME B16.5 150 # flange x PP
- : -40 to 60 °C
- : -0.5 to 3 bar

Installation



Accessories





Model Identification

| Ultran | xt - |
|--|-------|
| Process Connection | |
| 2" NPT Threaded | 1 |
| 2" NPT x 3" ASME 150# PP Flange | 2 |
| Display Instruments | |
| Not Provided | W |
| LP- Cator (Loop Powered Indicator) | L |
| TLICP (Indicating Controller Programmabl | le) I |
| TUIC (Universal Indicating Controller) | U |
| Others | O |
| | |

Accessories (to be ordered separately)

- 1. Floatation Cell Assy.
- 2. CS Mtg. Bracket (500 or 1000 mm)
- 3. CS Flanged Nozzle (3"NB)
- 4. FRP Canopy
- 5. Signal Cable, 2 core, 1mm² PVC screened pair (in mm)

Ordering Information

- 1. Model no x Liquid x Operating Temperature & Pressure
- 2. Required accessories

Applications

Storage Tanks, Filter Beds, Scrubber, Flotation Cells, Water/ Waste Water Treatment, Nuclear / Thermal Power Plants, Effluent Treatment Plants, Canals and Irrigation.

All dimensions in mm except specified

PUNE TECHTROL PVT LTD

[CIN: U31909PN1991PTC063403]

Regd. & Sales: S-18, MIDC Bhosari, Pune - 411026, India Works: J-52/7, MIDC Bhosari, Pune - 411026, India Tel.: +91-20-67313600 Email: ho@punetechtrol.com www.punetechtrol.com ≠





CAT/124/REV 01/04-19